

FortiGate Rugged Firewalls

FGR-60F, FGR-60F-3G4G, FGR-70F, and FGR-70F-3G4G



Highlights

Ruggedized Appliance with fanless design ensures reliable operations in harsh conditions

Security-Driven Networking with FortiOS delivers converged networking and security

Enterprise Security with consolidated AI-powered FortiGuard Services

Built-in SD-WAN supports reliable connectivity with lower costs and better user experience

Simplified Management enables faster deployment, comprehensive monitoring, security automation, and easier management

Security Solutions for Mission Critical Industrial Environments

FortiGate Rugged Series next-generation firewalls (NGFW) are best for building securitydriven networks without impacting network performance. These next-gen firewalls are built to withstand harsh environmental conditions commonly found in industrial networks and operational technology (OT).

Unlike traditional security solutions made for office and enterprise networks, the FortiGate Rugged Series is industrially rugged and offer all-in-one security appliances with advanced threat protection capabilities for securing critical industrial networks against cyber threats.

Model	IPS	NGFW	Threat Protection	Interfaces
FGR-60F FGR-60F-3G4G	950 Mbps	550 Mbps	500 Mbps	Multiple GE RJ45, 2 SFP slots, 1 bypass pair Variant with 3G4G Modem and GPS
FGR-70F FGR-70F-3G4G	975 Mbps	950 Mbps	580 Mbps	Multiple GE RJ45, 2 SFP slots, 1 bypass pair Variant with 3G4G Modem and GPS Digital I/O Module



Available in



Rugged Appliance

FortiOS Everywhere

FortiOS, Fortinet's Advanced Operating System

FortiOS enables the convergence of high performing networking and security across the Fortinet Security Fabric. Because it can be deployed anywhere, it delivers consistent and context-aware security posture across network, endpoint, and multi-cloud environments.

FortiOS powers all FortiGate deployments whether a physical or virtual device, as a container, or as a cloud service. This universal deployment model enables the consolidation of many technologies and use cases into organically built best-of-breed capabilities, unified operating system, and ultra-scalability. The solution allows organizations to protect all edges, simplify operations, and run their business without compromising performance or protection.

FortiOS dramatically expands the Fortinet Security Fabric's ability to deliver advanced AI/MLpowered services, inline advanced sandbox detection, integrated ZTNA enforcement, and more. It provides protection across hybrid deployment models for hardware, software, and Software-as-a-Service with SASE.

FortiOS expands visibility and control, ensures the consistent deployment and enforcement of a simplified, single policy and management framework. Its security policies enable centralized management across large-scale networks with the following key attributes:

- Interactive drill-down and topology viewers that display real-time status
- On-click remediation that provides accurate and quick protection against threats and abuses
- Unique threat score system correlates weighted threats with users to prioritize investigations



OT focused dashboard for assets and analytics

Ground 1					C
Contraction (1)		A CONTRACT OF A	A		
		27 Constitution	1117 Inter		
Rectified a					
	and some times i have				Agrica -
	201	100071	7 Miles	74031	79.7
00.04					
American					
	e-000/house-based	Energy	Related Protocol		
	a deep process from a	Ensary	No. Contractor		
Tel Anglastica	 ADP Analysis ADP Analysis 	and and a second s			-
	· OV his local infants from				
Constants I					
	e mont better and	Enserv			
	a more automotive	Ensary	Part of a		
		Britania Britania			
	a minut invanities	Ensary			
		Britany Roberts			
	 BOA Setup resolution per el BOA Securit Secu	Contract of Contra	Declara		
	a third free and benefative and	No. of Concession, No. of Conces	Test long		
	a more true	Control States	Rectored Rectored		
		 Instantal 			
	A STOCK SHOP CONTRACTOR OF A STOCK SHOP CONTRACT	Brann .			
	a Maria Analishi na Pasa	Control of			
ALC: NO.					1.00

Visibility and control for OT applications and protocols



Secure Any Edge at Any Scale

Powered by Security Processing Unit (SPU)

Traditional firewalls cannot protect against today's content- and connection-based threats because they rely on off-the-shelf hardware and general-purpose CPUs, causing a dangerous performance gap. Fortinet's custom SPU processors deliver the power you need—up to 520Gbps—to detect emerging threats and block malicious content while ensuring your network security solution does not become a performance bottleneck.

ASIC Advantage



Secure SD-WAN ASIC SOC4

- Combines a RISC-based CPU with Fortinet's proprietary Security Processing Unit (SPU) content and network processors for unmatched performance
- Delivers industry's fastest application identification and steering for efficient business operations
- Accelerates IPsec VPN performance for best user experience on direct internet access
- Enables best of breed NGFW Security and Deep SSL Inspection with high performance
- Extends security to access layer to enable SD-Branch transformation with accelerated and integrated switch and access point connectivity

Trusted Platform Module (TPM)

The FortiGate Rugged Series features a dedicated module that hardens physical networking appliances by generating, storing, and authenticating cryptographic keys. Hardware-based security mechanisms protect against malicious software and phishing attacks.



FortiCare Services

Fortinet is dedicated to helping our customers succeed, and every year FortiCare Services help thousands of organizations get the most from our Fortinet Security Fabric solution. Our lifecycle portfolio offers Design, Deploy, Operate, Optimize, and Evolve services. Operate services offer device-level FortiCare Elite service with enhanced SLAs to meet our customer's operational and availability needs. In addition, our customized account-level services provide rapid incident resolution and offer proactive care to maximize the security and performance of Fortinet deployments.



Use Cases

Industrial Security

- Implement industrial-grade security across the industrial networks with industry certified next-generation firewall appliances
- Secure industrial networks with deep packet inspection (DPI) for 50+ OT applications and protocols supporting up to payload level visibility and control
- Apply virtual patching or vulnerability shielding with OT centric IPS (intrusion prevention system) and minimize risks against security threats that have potential to exploit known or unknown vulnerabilities



Network Segmentation and Microsegmentation

- Network segmentation implements the concept of security zones and conduits and prevent unauthorized access to critical OT assets, the firewall acts as a conduit between different zones and offers secure pathway for communication
- Network segmentation limits the impact of any security incidents that occur within a specific zone and supports North and South network traffic monitoring and threat protection
- Network microsegmentation further segments the security zones based on different security requirements and supports East and West network traffic monitoring and deep packet inspection preventing lateral movement attacks



Next Generation Firewall (NGFW)

- FortiGuard Labs' suite of Al-powered Security Services—natively integrated with your FortiGate Rugged NGFW—secures web, content, and devices and protects networks from ransomware and sophisticated cyberattacks
- Real-time SSL inspection (including TLS 1.3) provides full visibility into users, devices, and applications across the attack surface
- Fortinet's patented SPU (Security Processing Unit) technology provides industry-leading high-performance protection

Use Cases



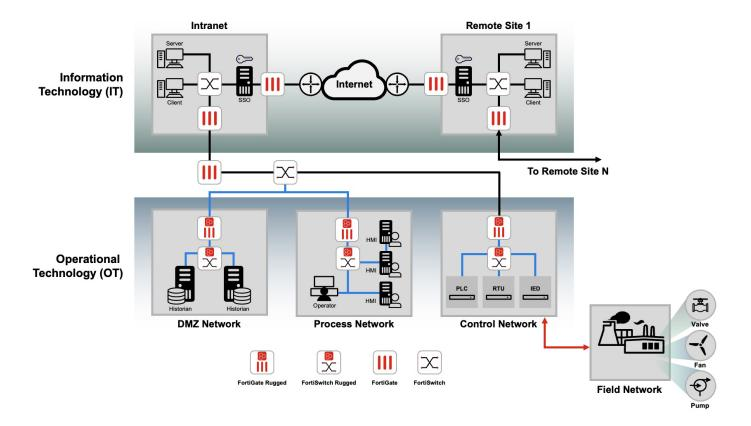
Secure SD-WAN

- FortiGate WAN Edge powered by one OS and unified security and management framework and systems transforms and secures WANs
- Delivers superior quality of experience and effective security posture for work-from-any where models, SD-Branch, and cloud-first WAN use cases
- Achieve operational efficiencies at any scale through automation, deep analytics, and self-healing



Universal ZTNA

- Control access to applications no matter where the user is and no matter where the application is hosted for universal application of access policies
- Provide extensive authentications, checks, and enforce policy prior to granting application access every time
- Agent-based access with FortiClient or agentless access via proxy portal for guest or BYOD



Typical Deployment of FortiGate Firewalls in IT/OT Networks



FortiGuard Services

Network and File Security

Services provide protection against network-based and file-based threats. This consists of Intrusion Prevention (IPS) which uses AI/M models to perform deep packet/SSL inspection to detect and stop malicious content, and apply virtual patching when a new vulnerability is discovered. It also includes Anti-Malware for defense against known and unknown file-based threats. Anti-malware services span both antivirus and file sandboxing to provide multilayered protection and are enhanced in real-time with threat intelligence from FortiGuard Labs. Application Control enhances security compliance and offers real-time application visibility.

Web / DNS Security

Services provide protection against web-based threats including DNS-based threats, malicious URLs (including even in emails), and botnet/command and control communications. DNS filtering provides full visibility into DNS traffic while blocking high-risk domains, and protects against DNS tunneling, DNS infiltration, C2 server ID and Domain Generation Algorithms (DGA). URL filtering leverages a database of 300M+ URLs to identify and block links to malicious sites and payloads. IP Reputation and anti-botnet services prevent botnet communications, and block DDoS attacks from known sources.

SaaS and Data Security

Services address numerous security use cases across application usage as well as overall data security. This consists of Data Leak Prevention (DLP) which ensures data visibility, management and protection (including blocking exfiltration) across networks, clouds, and users, while simplifying compliance and privacy implementations. Separately, our Inline Cloud Access Security Broker (CASB) service protects data in motion, at rest, and in the cloud. The service enforces major compliance standards and manages account, user and cloud application usage. Services also include capabilities designed to continually assess your infrastructure, validate that configurations are working effectively and secure, and generate awareness of risks and vulnerabilities that could impact business operations. This includes coverage across IoT devices for both IoT detection and IoT vulnerability correlation.

Zero-Day Threat Prevention

Zero-day threat prevention entails Fortinet's AI-based inline malware prevention, our most advanced sandbox service, to analyze and block unknown files in real-time, offering subsecond protection against zero-day and sophisticated threats across all NGFWs. The service also has a built-in MITRE ATT&CK® matrix to accelerate investigations. The service focuses on comprehensive defense by blocking unknown threats while streamlining incident response efforts and reducing security overhead.

OT Security

The service provides OT detection, OT vulnerability correlation, virtual patching, OT signatures, and industry-specific protocol decoders for overall robust defense of OT environments and devices.

6

6

DC1 12-125

10

• •

Ð

🕑 💽 🚱

WAN

4______WAN

æ


4

DC1

DC2

Hardware

FortiGate Rugged 60F



Interfaces

- 1. 1x USB Port
- 2. 1x RJ45 Console Port
- 3. 4x GE RJ45 Ports
- 4. 1x GE RJ45 Bypass Port Pair (PORT4 and WAN1)*
- 5. 2x GE RJ45/SFP Shared Media Ports
- 6. 1x DB9 Serial Port (RS-232)
- 7. 2x DC Power Inputs (Redundant)

* NOTE: WAN1/WAN2 and SFP1/SFP2 are shared interfaces

Interfaces

6

ی 🕑

HA

Đ

÷

RESET

 \bigotimes

1 2

- 🕑

- 1. 1x USB Port
- 2. 1x RJ45 Console Port
- 3. 4x GE RJ45 Ports
- 4. 1x GE RJ45 Bypass Port Pair (PORT4 and WAN1)*

FURTIDET

3

Ô

SIM1 🖉 🛞 🛞

9

•

0

8

- 5. 2x GE RJ45/SFP Shared Media Ports
- 6. 2x SMA Antennae Connections for Cellular Wireless
- 7. 1x SMA Antenna Connection for GPS
- 8. 1x DB9 Serial Port (RS-232)
- 9. 1x Integrated 3G/4G LTE Modem (Dual SIM Active/Passive)

10.2x DC Power Inputs (Redundant)

* NOTE: WAN1/WAN2 and SFP1/SFP2 are shared interfaces



FortiGate Rugged 60F

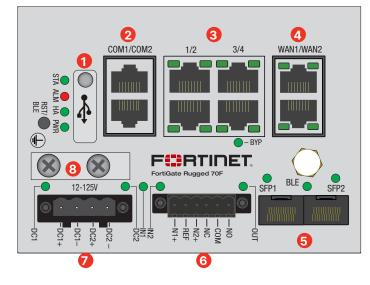


FortiGate Rugged 60F-3G4G

FortiGate Rugged 60F-3G4G

Hardware

FortiGate Rugged 70F



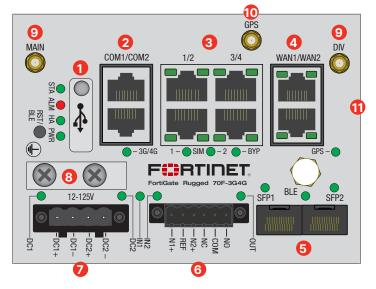
Interfaces: FGR-70F, FGR-70F-3G4G

- 1. 1x USB Port
- 2. 2x RJ45 Serial Ports, COM1: Console, COM2: Data
- 3. 4x GE RJ45 LAN Ports (PORT3 and PORT4 supports bypass)
- 4. 2x GE RJ45 WAN Ports
- 5. 2x GE SFP Slots
- 6. 1x Digital I/O Module for Alarms
- 7. 2x DC Power Inputs (Redundant)
- 8. 1x Grounding Point



FortiGate Rugged 70F

FortiGate Rugged 70F-3G4G



Interfaces: FGR-70F-3G4G

- 9. 2x SMA Antennae Connections for Cellular Wireless
- 10. 1x SMA Antenna Connection for GPS
- 11. 1x Integrated 3G/4G LTE Modem (Dual SIM Active/Passive)



FortiGate Rugged 70F-3G4G

Specifications

	FGR-60F	FGR-60F-3G4G	FGR-70F	FGR-70F-3G4G	
nterfaces and Modules					
E RJ45 Interfaces	4	4	6	6	
ypass GE RJ45 Port Pair	PORT4 and WAN1	PORT4 and WAN1	PORT3 and PORT4	PORT3 and PORT4	
edicated GE SFP Slots	No	No	2	2	
E RJ45/SFP Shared Media Pairs	2	2	No	No	
erial Interface	1 DB9	1 DB9	1 RJ45	1 RJ45	
SB (Client / Server)	1	1	1	1	
J45 Console Port	1	1	1	1	
ellular Modem	No	3G / 4G LTE, GPS	No	3G / 4G LTE, GPS	
uetooth Low Energy (BLE)	No	No	Yes	Yes	
ansceivers Included	No	No	No	No	
ocessor	FortiSoC4	FortiSoC4	FortiSoC4	FortiSoC4	
usted Platform Module (TPM)	Yes	Yes	Yes	Yes	
gital I/O Module (DIO)	No	No	Yes	Yes	
cro SD Card Slot	No	No	Yes	Yes	
E	No	No	Yes	Yes	
stem Performance and Capacity					
v4 Firewall Throughput 518* / 512 / 64 byte UDP ckets)	6/6/5.95 Gbps	6/6/5.95 Gbps	8/8/8 Gbps	8/8/8 Gbps	
ewall Latency (64 byte, UDP)	3.10 µs	3.10 µs	6.71 µs	6.71 µs	
ewall Throughput ackets Per Second)	8.9 Mpps	8.9 Mpps	12 Mpps	12 Mpps	
ncurrent Sessions (TCP)	600 000	600 000	1 M	1 M	
w Sessions/Second (TCP)	19 000	19 000	35 000	35 000	
ewall Policies	5000	5000	5000	5000	
sec VPN Throughput (512 byte) ¹	3.5 Gbps	3.5 Gbps	6.5 Gbps	6.5 Gbps	
teway-to-Gateway IPsec VPN nnels	200	200	200	200	
ent-to-Gateway IPsec VPN nnels	500	500	500	500	
L-VPN Throughput	400 Mbps	400 Mbps	450 Mbps	450 Mbps	
ncurrent SSL-VPN Users ecommended Maximum)	100	100	100	100	
SL Inspection Throughput PS, avg. HTTPS) ³	460 Mbps	460 Mbps	500 Mbps	500 Mbps	
SL Inspection CPS PS, avg. HTTPS) ³	300	300	380	380	
GL Inspection Concurrent ession (IPS, avg. HTTPS) ³	70 000	70 000	90 000	90 000	
pplication Control Throughput ITTP 64K)	1.3 Gbps	1.3 Gbps	1.1 Gbps	1.1 Gbps	
rtual Domains Jefault / Maximum)	10 / 10	10 / 10	10 / 10	10 / 10	
aximum Number of FortiAPs Total / Tunnel)	30 / 10	30 / 10	64 / 32	64 / 32	
aximum Number of FortiTokens	500	500	500	500	
aximum Number of ortiSwitches	24	24	24	24	
igh Availability Configurations	Active-Active, Active-Passive, Clustering	Active-Active, Active-Passive, Clustering	Active-Active, Active-Passive, Clustering	Active-Active, Active-Passive Clustering	

Note: All performance values are "up to" and vary depending on system configuration.

¹ IPsec VPN performance test uses AES256-SHA256.

 $^{\rm 2}$ IPS (Enterprise Mix), Application Control, NGFW and Threat Protection are measured with Logging enabled.

^a SSL Inspection performance values use an average of HTTPS sessions of different cipher suites.

⁴ NGFW performance is measured with Firewall, IPS and Application Control enabled.

⁵ Threat Protection performance is measured with Firewall, IPS, Application Control and Malware Protection enabled.

⁶ AC adapter not supported.

⁸ DC cables are not included.

⁷ AC adapter not supported. Requires fabricated DC cables (refer to QuickStart Guide).

Specifications

Weight3.85 lbs (1.75 kg)4.06 lbs (1.84 kg)2.87 lbs (1.3 kg)2.87 lbs (1.3 kg)Form FactorDesktop/ DIN-rail/ Wall MountDesktop/ DIN-rail/ Wall MountDIN-railDIN-railAntennae (Height x Width)205 mm x 25 mm205 mm x 25 mm205 mm x 25 mmIP RatingIP20IP20IP40IP40Power Supply ^{8,7,8} Redundant dual inputs, 2 pins per terminal block, supports negative (H2V to +125V DC) and positive ground (-12V to -125V DC) power sources, DC cables are not included.Redundant dual inputs, 2 pins per terminal block, supports negative (H2V to +125V DC) and positive ground (-12V to -125V DC) power sources, DC cables are not included.Redundant dual inputs, 2 pins per terminal block, supports negative (H2V to +125V DC) and positive ground (-12V to -125V DC) power sources, DC cables are not included.Redundant dual inputs, 2 pins per terminal block, supports negative (H2V to +125V DC) and positive ground (-12V to -125V DC) power sources, DC cables are not included.Redundant dual inputs, 2 pins per terminal block, supports negative (H2V to +125V DC) and positive ground (-12V to -125V DC) power sources, DC cables are not included.Redundant dual inputs, 2 pins per terminal block, supports negative (H2V to +125V DC) and positive ground (-12V to -125V DC) power sources, DC cables are not included.Redundant dual inputs, 2 pins per terminal block, supports (H2V to +125V DC) and positive ground (-12V to -125V DC) power sources, DC cables are not included.Redundant dual inputs, 2 pins per terminal block, supports (H2V DC / 15ARedundant dual inputs, 2 Pins per terminal block, 		FGR-60F	FGR-60F-3G4G	FGR-70F	FGR-70F-3G4G
NGFW Throughput ^{2,4} 550 Mbps 550 Mbps 950 Mbps 950 Mbps Threat Protection Throughput ^{2,4} 500 Mbps 500 Mbps 580 Mbps 580 Mbps Dimensions and Power 580 Mbps 580 Mbps 580 Mbps 580 Mbps Height x Width x Length (inches) 1.68 × 8.50 × 6.70 4.8 × 3.2 × 4.4 4.8 × 3.2 × 4.4 Height x Width x Length (mm) 42.7 × 216 × 170 42.2 × 8.0 × 111 122 × 80.5 × 111 Weight 3.85 lbs (1.75 kg) 4.06 lbs (1.84 kg) 2.87 lbs (1.3 kg) 2.87 lbs (1.3 kg) Form Factor Desktop/ DIN-rail/ Wall Mount Desktop/ DIN-rail/ Wall Mount DIN-rail DIN-rail IP Rating IP20 IP20 IP40 IP40 Redundant dual inputs, supports negative supports negative supports negative supports negative supports negative supports negative ground (1.2V to -125V DC) and positive ground (1.2V to -1	System Performance — Enterprise T	raffic Mix			
Threat Protection Throughput ** 500 Mbps 580 Mbps 580 Mbps Dimensions and Power Image: Constraint of the constens constraint of the constraint of the constraint of the const	PS Throughput ²	950 Mbps	950 Mbps	975 Mbps	975 Mbps
Dimensions and Power Height x Width x Length (inches) 1.68 × 8.50 × 6.70 1.68 × 8.50 × 6.70 4.8 × 3.2 × 4.4 4.8 × 3.2 × 4.4 Height x Width x Length (inches) 1.68 × 8.50 × 6.70 4.8 × 3.2 × 4.4 4.8 × 3.2 × 4.4 Height x Width x Length (inches) 1.68 × 8.50 × 6.70 4.8 × 3.2 × 4.4 4.8 × 3.2 × 4.4 Height X Width x Length (inches) 1.68 × 8.50 × 6.70 4.8 × 3.2 × 4.4 4.8 × 3.2 × 4.4 Height X Width x Length (inches) 1.62 × 216 × 170 42.7 × 216 × 170 1.22 × 80.5 × 111 1.22 × 80.5 × 111 Weight 3.85 lbs (1.75 kg) 4.06 lbs (1.84 kg) 2.87 lbs (1.3 kg) 2.87 lbs (1.3 kg) 2.87 lbs (1.3 kg) Form Factor Desktop/ DIN-rail/ Wall Mount Desktop/ DIN-rail/ Wall Mount Desktop/ DIN-rail DIN-rail Antennae (Height x Width) IP20 IP20 IP20 IP40 IP40 Power Supply ^{6, 7.8} Redundant dual inputs, 2 pins per terminal block, supports negative (+12V to +125V DC) and positive ground (-12V	NGFW Throughput ^{2, 4}	550 Mbps	550 Mbps	950 Mbps	950 Mbps
Height x Width x Length (inches) 1.68 × 8.50 × 6.70 1.68 × 8.50 × 6.70 4.8 × 3.2 × 4.4 4.8 × 3.2 × 4.4 Height x Width x Length (inches) 1.68 × 8.50 × 6.70 1.68 × 8.50 × 6.70 4.8 × 3.2 × 4.4 4.8 × 3.2 × 4.4 Height x Width x Length (inches) 4.2.7 × 216 × 170 42.7 × 216 × 170 1.22 × 80.5 × 111 1.21 × 80.5 × 111 1.21 × 80.5 × 111 1.21 × 80.5 × 111 1.21 × 80.5 × 111 1.21 × 80.5 × 111 1.21 × 80.5 × 111 1.21 × 80.5 × 111 1.21 × 80.5 × 111 1.21 × 10.5 × 125 × 10.5 × 101 1.21 ×	Threat Protection Throughput 2,5	500 Mbps	500 Mbps	580 Mbps	580 Mbps
Height x Width x Length (mm) 42.7 × 216 × 170 42.7 × 216 × 170 122 × 80.5 × 111 122 × 80.5 × 111 Weight 3.85 lbs (1.75 kg) 4.06 lbs (1.84 kg) 2.87 lbs (1.3 kg) 2.87 lbs (1.3 kg) Form Factor Desktop/ DIN-rail/ Wall Mount Desktop/ DIN-rail/ Wall Mount Desktop/ DIN-rail/ Wall Mount DIN-rail DIN-rail IP Rating IP20 IP20 IP20 IP40 IP40 Redundant dual inputs, 2 pins per terminal block, supports negative (+12V to +125V DC) and positive ground (-12V to -125V DC) power sources, DC cables are not included. 18.3 W /19.9 W Maximum Current 12V DC / 2A 12V DC / 15A 122 × 80.5 × 111 Operating Environment 72 BTU/h 82 BTU/h 62 BTU/h 68 BTU/h	Dimensions and Power				
Weight3.85 lbs (1.75 kg)4.06 lbs (1.84 kg)2.87 lbs (1.3 kg)2.87 lbs (1.3 kg)Form FactorDesktop/ DIN-rail/ Wall MountDesktop/ DIN-rail/ Wall MountDIN-railDIN-railAntennae (Height x Width)205 mm x 25 mm205 mm x 25 mm205 mm x 25 mmIP RatingIP20IP20IP40IP40Power Supply ^{8,7,8} Redundant dual inputs, 2 pins per terminal block, supports negative (H2V to +125V DC) and positive ground (-12V to -125V DC) power sources, DC cables are not included.Redundant dual inputs, 2 pins per terminal block, supports negative (H2V to +125V DC) and positive ground (-12V to -125V DC) power sources, DC cables are not included.Redundant dual inputs, 2 pins per terminal block, supports negative power sources, DC cables are not included.Redundant dual inputs, 2 pins per terminal block, supports negative power sources, DC cables are not included.Redundant dual inputs, 2 power sources, DC cables are not included.Redundant dual inputs, 2 power sources, DC cables are not included.Redundant dual inputs, 2 power sources, DC cables are not included.Redundant dual inputs, 2 power sources, DC cables are not included.Redundant dual inputs, 2 power sources, DC cables are not included.Redundant dual inputs, 2 power sources, DC cables are not included.Redundant dual inputs, 2 power sources, DC cables are not included.Redundant dual inputs, 2 power sources, DC cables are not included.Redundant dual inputs, 2 power sources, DC cables are not included.Redundant dual inputs, 2 power sources, DC cables are not included.Redundant dual inputs, 2 power sources, DC cables are not included.	Height x Width x Length (inches)	1.68 × 8.50 × 6.70	1.68 × 8.50 × 6.70	4.8 × 3.2 × 4.4	4.8 × 3.2 × 4.4
Form FactorDesktop/ DIN-rail/ Wall MountDesktop/ DIN-rail/ Wall MountDIN-railDIN-railAntennae (Height x Width)205 mm x 25 mm205 mm x 25 mm205 mm x 25 mmIP RatingIP20IP20IP40IP40Power Supply ^{6,7,8} Redundant dual inputs, 2 pins per terminal block, supports negative (+12V to +125V DC) and positive ground (-12V to -125V DC) and positive ground (-12V to -125V DC) and positive ground (-12V to -125V DC) power sources, DC cables are not included.Redundant dual inputs, 2 2 pins per terminal block, supports (+12V to +125V DC) and positive ground (-12V to -125V DC) power sources, DC cables are not included.Redundant dual inputs, 2 2 pins per terminal block, supports (+12V to +125V DC) and positive ground (-12V to -125V DC) power sources, DC cables are not included.Redundant dual inputs, 2 2 pins per terminal block, supports (+12V to +125V DC) and positive ground (-12V to -125V DC) power sources, DC cables are not included.Redundant dual inputs, 2 2 pins per terminal block, supports entimal block, supports (+12V to +125V DC) and positive ground (-12V to -125V DC) power sources, DC cables are not included.Redundant dual inputs, 2 2 pins per terminal block, supports entimal block, supports<	Height x Width x Length (mm)	42.7 × 216 × 170	42.7 × 216 × 170	122 × 80.5 × 111	122 × 80.5 × 111
Antennae (Height x Width)205 mm x 25 mm205 mm x 25 mmIP RatingIP20IP20IP40Power Supply ^{6,7,8} Redundant dual inputs, 2 pins per terminal block, supports negative (+12V to +125V DC) and positive ground (-12V to -125V DC) power sources, DC cables are not included.Redundant dual inputs, 2 pins per terminal block, supports negative (+12V to +125V DC) and positive ground (-12V to -125V DC) power sources, DC cables are not included.Redundant dual inputs, 2 pins per terminal block, supports negative (+12V to +125V DC) and positive ground (-12V to -125V DC) power sources, DC cables are not included.Redundant dual inputs, 2 pins per terminal block, supports negative (+12V to +125V DC) and ground (-12V to -125V DC) power sources, DC cables are not included.Redundant dual inputs, 2 pins per terminal block, supports negative ground (-12V to -125V DC) sources, DC cables are not included.Power Consumption Aximum Current15 W / 21 W16 W / 24 W16 W / 18 W18.3 W / 19.9 WMaximum Current12V DC / 2A12V DC / 2A12V DC / 1.5A12V DC / 1.67AHeat Dissipation72 BTU/h82 BTU/h62 BTU/h68 BTU/hOperating EnvironmentCommon common com	Weight	3.85 lbs (1.75 kg)	4.06 lbs (1.84 kg)	2.87 lbs (1.3 kg)	2.87 lbs (1.3 kg)
IP RatingIP 20IP 20IP 40IP RatingIP 20IP 20IP 40IP 40Power Supply ^{6,7,8} Redundant dual inputs, 2 pins per terminal block, supports negative tresminal block, supports negative positive ground (-12V to -125V DC) and positive ground (-12V to -125V DC) power sources, DC cables are not included.Redundant dual inputs, 2 pins per terminal block, supports negative supports negative ground (-12V to -125V DC) and positive ground (-12V to -125V DC) and ground (-12V to -125V DC) sources, DC cables are not included.Redundant dual inputs, 2 terminal block, supports are not bock are not included.Power Consumption Average / Maximum15 W / 21 W16 W / 24 W16 W / 18 W18.3 W / 19.9 WMaximum Current12V DC / 2A12V DC / 2A12V DC / 1.5A12V DC / 1.6AHeat Dissipation72 BTU/h82 BTU/h62 BTU/h68 BTU/hOperating EnvironmentImage: Redundant dual inputs, 2 and the dual inputs, 2 terminal block, supports terminal block, supports terminal block, supports terminal block, 20 C / 1.5A12V DC / 1.5A	Form Factor	Desktop/ DIN-rail/ Wall Mount	Desktop/ DIN-rail/ Wall Mount	DIN-rail	DIN-rail
Power Supply Power Supply 6.7.8Redundant dual inputs, 2 pins per terminal block, supports negative (+12V to +125V DC) and positive ground (-12V to -125V DC) and positive ground (-12V to -125V DC) and positive ground (-12V to -125V DC) and positive ground (-12V to -125V DC) and positive ground (-12V to -125V DC) and positive ground (-12V to -125V DC) and positive ground (-12V to -125V DC) power sources, DC cables are not included.Redundant dual inputs, 2 power sources, DC cables are not included.Redundant dual inputs, 2 positive ground (-12V to -125V DC) and ground (-12V to -125V DC) and ground (-12V to -125V DC) power sources, DC cables are not included.Redundant dual inputs, 2 power sources, DC cables are not included.Power Consumption Raximum Current15 W / 21 W16 W / 24 W16 W / 18 W18.3 W / 19.9 WMaximum Current12V DC / 2A12V DC / 1.5A12V DC / 1.67AHeat Dissipation72 BTU/h82 BTU/h62 BTU/h68 BTU/hOperating Environment16 W / 40 W16 W / 40 W16 W / 40 W	Antennae (Height x Width)		205 mm x 25 mm		205 mm x 25 mm
Power Supply • 7.82 pins per terminal block, supports negative (+12V to +125V DC) and positive ground (-12V to -125V DC) and positive ground (-12V to -125V DC) and power sources, DC cables are not included.2 pins per terminal block, supports negative (+12V to +125V DC) and power sources, DC cables are not included.Redundant dual inputs, 2 pins per terminal block, supports regative (+12V to +125V DC) and power sources, DC cables are not included.Redundant dual inputs, 2 pins per terminal block, supports regative (+12V to +125V DC) and power sources, DC cables are not included.Redundant dual inputs, 2 pins per terminal block, supports regative ground (-12V to +125V DC) and positive ground (-12V to +125V DC) and positive ground (-12V to -125V DC) power sources, DC cables are not included.Redundant dual inputs, 2 pins per terminal block, supports reminal b	P Rating	IP20	IP20	IP40	IP40
(Average / Maximum) 15 W / 21 W 16 W / 24 W 16 W / 18 W 18.3 W / 18.3 W Maximum Current 12V DC / 2A 12V DC / 1.5A 12V DC / 1.67A Heat Dissipation 72 BTU/h 82 BTU/h 62 BTU/h 68 BTU/h Operating Environment	Power Supply ^{6, 7, 8}	2 pins per terminal block, supports negative (+12V to +125V DC) and positive ground (-12V to -125V DC) power sources,	2 pins per terminal block, supports negative (+12V to +125V DC) and positive ground (-12V to -125V DC) power sources,	terminal block, supports negative (+12V to +125V DC) and positive ground (-12V to -125V DC) power	Redundant dual inputs, 2 pins per terminal block, supports negative (+12V to +125V DC) and positive ground (-12V to -125V DC) power sources, DC cables are not included
Heat Dissipation 72 BTU/h 82 BTU/h 62 BTU/h 68 BTU/h Operating Environment		15 W / 21 W	16 W / 24 W	16 W /18 W	18.3 W /19.9 W
Operating Environment	Maximum Current	12V DC / 2A	12V DC / 2A	12V DC / 1.5A	12V DC / 1.67A
	Heat Dissipation	72 BTU/h	82 BTU/h	62 BTU/h	68 BTU/h
Operating Temperature -40°-167°E (-40°-75°C) -40°-167°E (-40°-75°C) -40°-167°E (-40°-75°C) -40°-167°E (-40°-75°C)	Operating Environment				
	Operating Temperature	-40°-167°F (-40°-75°C)	-40°-167°F (-40°-75°C)	-40°-167°F (-40°-75°C)	-40°-167°F (-40°-75°C)
Storage Temperature -40°-167°F (-40°-75°C) -40°-167°F (-40°-75°C) -40°-167°F (-40°-75°C) -40°-167°F (-40°-75°C)	Storage Temperature	-40°-167°F (-40°-75°C)	-40°-167°F (-40°-75°C)	-40°-167°F (-40°-75°C)	-40°-167°F (-40°-75°C)
Humidity 5%–95% non-condensing 5%–95% non-condensing 5%–95% non-condensing	Humidity	5%–95% non-condensing	5%–95% non-condensing	5%–95% non-condensing	5%-95% non-condensing
Operating Altitude Up to 10 000 ft (3048 m)	Operating Altitude	Up to 10 000 ft (3048 m)	Up to 10 000 ft (3048 m)	Up to 10 000 ft (3048 m)	Up to 10 000 ft (3048 m)

Note: All performance values are "up to" and vary depending on system configuration.

¹ IPsec VPN performance test uses AES256-SHA256.

 $^{\rm 2}$ IPS (Enterprise Mix), Application Control, NGFW and Threat Protection are measured with Logging enabled.

³ SSL Inspection performance values use an average of HTTPS sessions of different cipher suites.

- ⁴ NGFW performance is measured with Firewall, IPS and Application Control enabled.
- ⁵ Threat Protection performance is measured with Firewall, IPS, Application Control and Malware Protection enabled.
- ⁶ AC adapter not supported.



 $^{^7}$ AC adapter not supported. Requires fabricated DC cables (refer to QuickStart Guide).

Specifications

	FGR-60F	FGR-60F-3G4G	FGR-70F	FGR-70F-3G4G
Industry Compliance and Certi	fications			
Electric Power Industry	IEC 61850-3 and IEEE 1613 Certified	IEC 61850-3 and IEEE 1613 Certified	IEC 61850-3 and IEEE 1613 Certified	IEC 61850-3 and IEEE 1613 Certified
EMC	EN 55032:2015, Class A EN 55035: 2017 EN IEC 61000-6-4:2019 IEC 61850-3:2013	EN 55032:2015, Class A EN 55035: 2017 EN IEC 61000-6-4:2019 IEC 61850-3:2013 EN 301 489-1 V2.2.3 Draft EN 301 489-52 V11.0 (2016-11)	ETSI EN 301 489-1 V2.2.3 (2019-11) ETSI EN 301 489-17 V3.2.4 (2020-09) ETSI EN 301 489-19 V2.1.1 (2019-04) ETSI EN 301 489-52 V1.2.1 (2021-11) ETSI EN 301 908-1 V15.11 (2021-09) EN 55032:2015, Class A IEC 61850-3:2013	ETSI EN 301 489-1 V2.2.3 (2019-11) ETSI EN 301 489-17 V3.2.4 (2020-09) ETSI EN 301 489-19 V2.1.1 (2019-04) ETSI EN 301 489-52 V1.2.1 (2021-11) ETSI EN 301 908-1 V15.1.1 (2021-09) EN 55032:2015, Class A IEC 61850-3:2013
Health and Safety	IEC 62368-1:2014, 2nd Ed. EN 62368-1:2014 IEC 62368-1:2018, 3rd Ed. EN IEC 62368-1:2020	IEC 62368-1:2014, 2nd Ed. EN 62368-1:2014 IEC 62368-1:2018, 3rd Ed. EN IEC 62368-1:2020	IEC 62368-1:2014, 2nd Ed. EN 62368-1:2014 IEC 62368-1:2018, 3rd Ed. EN IEC 62368-1:2020	IEC 62368-1:2014, 2nd Ed. EN 62368-1:2014 IEC 62368-1:2018, 3rd Ed. EN IEC 62368-1:2020
Maritime Industry ¹	IEC 60945:2002 4th Ed. DNV GL Type Approved	IEC 60945:2002 4th Ed. DNV GL Type Approved		
Regulatory Compliance	FCC Part 15 Class A, RCM, VCCI Class A, CE, UL/cUL, CB	FCC Part 15 Class A, RCM, VCCI Class A, CE, UL/cUL, CB	FCC Part 15 Class A, RCM, VCCI Class A, CE, UL/cUL, CB	FCC Part 15 Class A, RCM, VCCI Class A, CE, UL/cUL, CB
RF		Draft ETSI EN 301 489-19 V2.2.0 (2020-09) ETSI EN 301 489-52 V1.2.1 (2021-11) EN 301 908-1 V13.11 (2019-11) EN 301 908-2 V13.11 EN 301 908-13 V13.11 EN 303 413 V1.2.1 (2021-04)	ETSI EN 300 328 V2.2.2 (2019-07) EN IEC 62311:2020 EN 50665:2017 FCC Part 15 Subpart C 15.247 FCC 47 CFR Part 2.1091 ISED RSS-247 Issue 2 RSS-102 Issue 5	ETSI EN 300 328 V2.2.2 (2019-07) EN 301 908-1 V13.1.1 (2019-11) EN 301 908-2 V13.1.1 EN 301 908-3 V13.1.1 EN 303 413 V1.2.1 (2021-04) EN IEC 62311:2020 EN 50665:2017 FCC Part 15 Subpart C 15.247 FCC Part 15 Subpart C 15.247 FCC 47 CFR Part 2.1091 ISED RSS-247 Issue 2 RSS-102 Issue 5
RoHS	EN IEC 6300:2018 EN 50581:2012	EN IEC 6300:2018 EN 50581:2012	EN IEC 6300:2018 EN 50581:2012	EN IEC 6300:2018 EN 50581:2012
Rolling Stock Industry	EMC, Shock and Vibration Compliant EN 50121-1:2017 EMC EN 50121-4:2016 EMC IEC60068-2-27:2008 Shock IEC 60068-2-6:2007 Vibration	EMC Compliant EN 50121-1:2017 EMC EN 50121-4:2016 EMC	EN 50155:2017 EMC, Shock, and Vibration Certified	EN 50155:2017 EMC, Shock, and Vibration Certified

1. Maritime certification is only available for Gen3 release of FGR-60F and FGR-60F-3G4G.

	FGR-60F-3G4G	FGR-70F-3G4G		
Cellular Wireless Regional Comp	atibility			
Maximum Tx Power	20 dBm	20 dBm		
Regions	All Regions	All Regions		
Modem Model	Sierra Wireless EM7565 (2 SIM Slots, Active/Passive)	Sierra Wireless EM7565 (2 SIM Slots, Active/Passive)		
LTE	B1, B2, B3, B4, B5, B7, B8, B9, B12, B13, B18, B19, B20, B26, B28, B29, B30, B32, B41, B42, B43, B46, B48, B66	B1, B2, B3, B4, B5, B7, B8, B9, B12, B13, B18, B19, B20, B26, B28, B29, B30, B32, B41, B42, B43, B46, B48, B66		
UMTS/HSPA+	B1, B2, B3, B4, B5, B6, B8, B9, B29	B1, B2, B3, B4, B5, B6, B8, B9, B29		
WCDMA	No	No		
CDMA 1xRTT/EV-DO Rev A	No	No		
GSM/GPRS/EDGE	No	No		
Module Certifications	FCC, ICES, CE, RCM, VCCI, BSMI, UL/cUL, CB	FCC, ICES, CE, RCM, VCCI, BSMI, UL/cUL, CB		
Diversity	Yes	Yes		
MIMO	Yes	Yes		
GNSS Bias	Yes	Yes		

Supported Industrial Protocols

FortiGuard Industrial Security Service

- Allen-Bradley DF1
- Allen-Bradley PCCC
- BACnet
- CC-Link
- CN/IP CEA-852
- CoAP
- Common Industrial Protocol (CIP)
- DICOM
- Digi ADDP
- Digi RealPort (Net C/X)
- Direct Message Profile
- DNP3
- ECHONET Lite
- ECOM100
- ELCOM 90
- Emerson DeltaV
- Ether-S-Bus
- Ether-S-I/O
- EtherCAT
- Ethernet POWERLINK
- EtherNet/IP
- FactorySuite NMXSVC
- FL-net
- GE EGD

- GE SRTP (GE Fanuc)
- HART-IP
- HL7
- IEC 60870-5-104 (IEC 104) ₹
- IEC 60870-6/TASE.2 (ICCP)
- IEC 61850 MMS
- IEC 62056 DLMS/COSEM
- IEC TR 61850-90-5 R-GOOSE
- IEC TR 61850-90-5 R-SV
- IEEE 1278.2 DIS
- IEEE C37.118 Synchrophasor
- ISO 9506 MMS
- KNXnet/IP (EIBnet/IP)
- LonTalk IEC14908-1 CNP
- Mitsubishi MELSEC
- Modbus TCP∃
- Moxa UDP Device Discovery
- MQTT
- MTConnect
- Niagara Fox
- oBIX

∃Additional parameters supported for the signatures in the GUI (requires FortiOS v6.4 or above).

- OCPP
- Omron FINS

- OPC AF
- OPC DA
- OPC HDA
- OPC UA
- OpenADR
- OSIsoft PI
- Profinet CBA
- Profinet IO
- Remote Operations Controller (ROC)
- Rockwell FactoryTalk
- RTPS
- SafetyNET p
- Schneider UMAS
- Siemens LOGO
- Siemens S7
- Siemens S7 1200
- Siemens S7 Plus
- Siemens SIMATIC CAMP
- STANAG 4406 Military Messaging
- STANAG 5066
- Triconex TriStation
- Veeder-Root ATG Access
- Vnet/IP

Visit https://www.fortiguard.com/services/is to view the latest list of industrial applications and protocols included in the FortiGuard Industrial Security Service.

Ordering Information

Product	SKU	Description
FortiGate Rugged 60F	FGR-60F	Ruggedized, indoor, IP20, 4x GE RJ45 ports, 2x shared media ports (supports, 2x GE RJ45 ports or 2x SFP slots), 1x GE RJ45 bypass port pair (between PORT4 and WAN1), 1x RJ45 serial port (console), 1x DB9 serial port (data), 1x USB port, dual power inputs.
FortiGate Rugged 60F-3G4G	FGR-60F-3G4G	Ruggedized, indoor, IP20, 4x GE RJ45 ports, 2x shared media ports (supports, 2x GE RJ45 ports or 2x SFP slots), 1x GE RJ45 bypass port pair (between PORT4 and WAN1), 1x RJ45 serial port (console), 1x DB9 serial port (data), 1x USB port, embedded 3G/4G LTE wireless WAN module (includes, 2 SIM slots - Active/ Passive, 2x external SMA WWAN antennae), Passive GPS (includes, 1x external SMA GPS antenna), dual power inputs.
FortiGate Rugged 70F	FGR-70F	Ruggedized, indoor, IP40, 4x GE RJ45 LAN ports, 1x GE RJ45 bypass port pair (between PORT3 and PORT4), 2x GE RJ45 WAN ports, 2x SFP slots, 1x RJ45 serial port (data), 1x RJ45 serial port (console), 1x USB port, 1x MicroSD card slot, dual power inputs.
FortiGate Rugged 70F-3G4G	FGR-70F-3G4G	Ruggedized, indoor, IP40, 4x GE RJ45 LAN ports, 1x GE RJ45 bypass port pair (between PORT3 and PORT4), 2x GE RJ45 WAN ports, 2x SFP slots, 1x RJ45 serial port (data), 1x RJ45 serial port (console), 1x USB port, 1x MicroSD card slot, embedded 3G/4G LTE wireless WAN module (includes, 2x SIM slots - Active/Passive, 2x external SMA WWAN antennae), Passive GPS (includes, 1x external SMA GPS antenna), dual power inputs.
Optional Accessories		
1 GE SFP RJ45 transceiver module, -40°–85°C operation	FN-TRAN-GC	1 GE SFP RJ45 transceiver module for systems with SFP and SFP/SFP+ slots.
1 GE SFP LX transceivers, SMF, -40°-85°C operation	FN-TRAN-LX	1 GE SFP LX transceiver module, -40°C–85°C, over SMF, for all systems with SFP and SFP/SFP+ slots.
1 GE SFP SX transceivers, MMF, -40°–85°C operation	FR-TRAN-SX	1 GE SFP SX transceiver module, -40°C–85°C, over MMF, for all systems with SFP and SFP/SFP+ slots.
1 GE SFP transceivers, 90 km range, -40–85°C operation	FR-TRAN-ZX	1 GE SFP transceivers, -40°C–85°C operation, 90 km range for all systems with SFP slots.
100base-FX SFP transceiver module	FS-TRAN-FX	100 Mb multimode SFP transceiver module, -40° to 85°C, 2 km range for systems with SFP Slots and capable of 10/100 Mb mode selection.
VDSL2/ADSL2 SFP transceiver module	FN-TRAN-DSL	VDSL2/ADSL2 SFP transceiver module, for systems with SFP and SFP+ slots.

OT Ordering Guide

Fortinet's OT ordering guide offers high-level mapping of solutions aligned with the Purdue Model based deployment architecture, allowing end-users and partners to select suitable solutions for their OT cybersecurity requirements. It contains a non-exhaustive list of the best-selling Fortinet products suited for OT cybersecurity use-cases and requirements.

Click here to access the ordering guide.

OT Security Solutions Hub

Visit the OT Security Solutions Hub for additional technical information on Fortinet solutions for operational technology.

FortiGuard Protection Subscriptions

			Bundles				
Service Category	Service Offering	A-la-carte	Enterprise Protection	Unified Threat Protection	Advanced Threat Protection		
FortiGuard Security	IPS Service	•			•		
Services	Anti-Malware Protection (AMP) — Antivirus, Mobile Malware, Botnet, CDR, Virus Outbreak Protection and FortiSandbox Cloud Service	•	٠	٠	•		
	URL, DNS & Video Filtering Service	•	•	•			
	Anti-Spam		•	•			
	AI-based Inline Malware Prevention Service	•	•				
	Data Loss Prevention Service ¹	•	•				
	OT Security Service (OT Detection, OT Vulnerability correlation, Virtual Patching, OT Signature / Protocol Decoders) ¹	•					
	Application Control		included with FortiCare Subscription				
	CASB SaaS Control		included with For	tiCare Subscription			
SD-WAN and SASE Services	SD-WAN Underlay Bandwidth and Quality Monitoring Service	•					
UCI VICES	SD-WAN Overlay-as-a-Service for SaaS-based overlay network provisioning	•					
	SD-WAN Connector for FortiSASE Secure Private Access	•					
	FortiSASE subscription including cloud management and 10Mbps bandwidth license ²	•					
NOC and SOC Services	FortiGuard Attack Surface Security Service (IoT Detection, IoT Vulnerability Correlation, and Security Rating Updates) ¹	•	•				
	FortiConverter Service	•	•				
	Managed FortiGate Service	•					
	FortiGate Cloud (SMB Logging + Cloud Management)	٠					
	FortiAnalyzer Cloud	•					
	FortiAnalyzer Cloud with SOCaaS	•					
	FortiGuard SOCaaS	•					
Hardware and	FortiCare Essentials	•					
Software Support	FortiCare Premium	•	•	•	•		
	FortiCare Elite	•					
Base Services	Internet Service (SaaS) DB Updates						
	GeoIP DB Updates		included with EartiCare Subscription				
	Device/OS Detection Signatures	included with FortiCare Subscription					
	Trusted Certificate DB Updates						
	DDNS (v4/v6) Service						

1. Full features available when running FortiOS 7.4.1 2. Desktop Models only

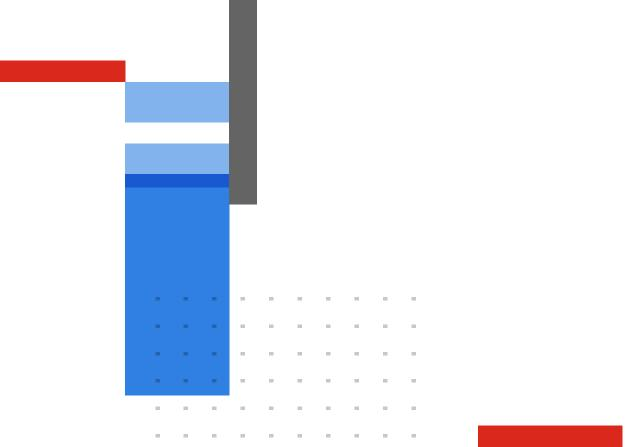


FortiGuard Bundles

FortiGuard Labs delivers a number of security intelligence services to augment the FortiGate firewall platform. You can easily optimize the protection capabilities of your FortiGate with one of these FortiGuard Bundles.

Fortinet Corporate Social Responsibility Policy

Fortinet is committed to driving progress and sustainability for all through cybersecurity, with respect for human rights and ethical business practices, making possible a digital world you can always trust. You represent and warrant to Fortinet that you will not use Fortinet's products and services to engage in, or support in any way, violations or abuses of human rights, including those involving illegal censorship, surveillance, detention, or excessive use of force. Users of Fortinet products are required to comply with the Fortinet EULA and report any suspected violations of the EULA via the procedures outlined in the Fortinet Whistleblower Policy.



F: RTINET.

www.fortinet.com

Copyright © 2023 Fortinet, Inc. All rights reserved. Fortinet*, FortiGate*, Fo